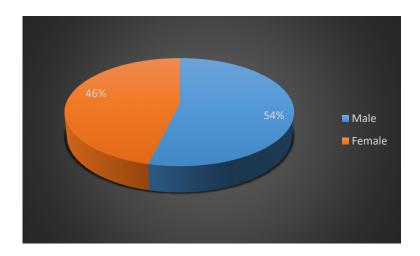
Students' feedback on Social Media Lessons

3rd Gymnasium of Heraklion

Personal Information

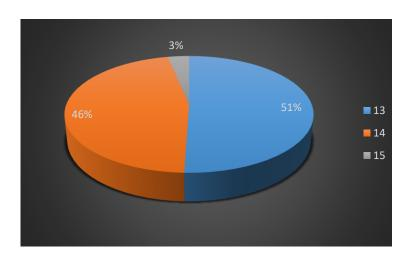
1. Gender

Answer	Count	Perc.
Male	50	53,8
Female	43	46,2



2. Age

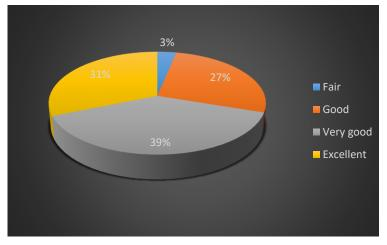
Answer	Count	Perc.
13	47	50,5
14	43	46,2
15	3	3,2



Questions

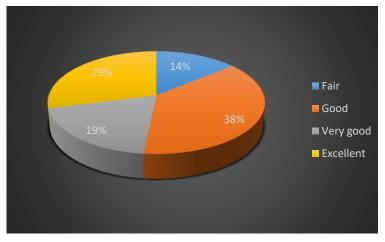
1. How was your interaction with the teachers from other countries who carried out the lessons?

Answer	Count	Perc.
Fair	3	3,2
Good	25	26,9
Very good	36	38,7
Excellent	29	31,2



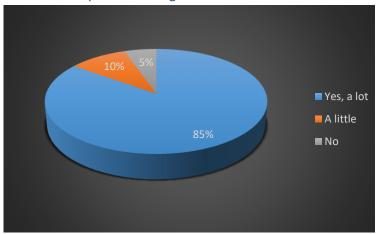
2. How was your interaction with the students from other countries?

Answer	Count	Perc.
Fair	13	14,0
Good	35	37,6
Very good	18	19,4
Excellent	27	29,0



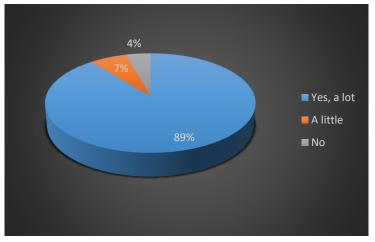
3. Did you develop your linguistic and communicative competence in English?

Answer	Count	Perc.
Yes, a lot	79	84,9
A little	9	9,7
No	5	5,4



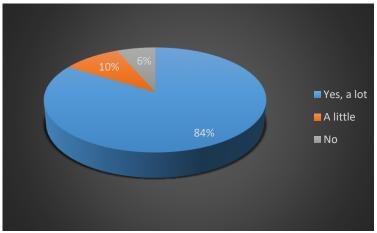
4. Did you get information about the partners' countries?

Answer	Count	Perc.
Yes, a lot	83	89,2
A little	6	6,5
No	4	4,3



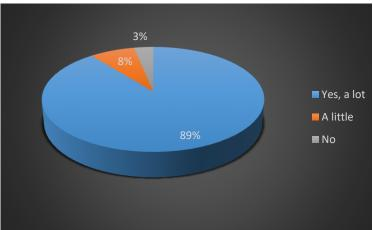
5. Did you learn about the partners' cultures?

Answer	Count	Perc.
Yes, a lot	78	83,9
A little	9	9,7
No	6	6,5



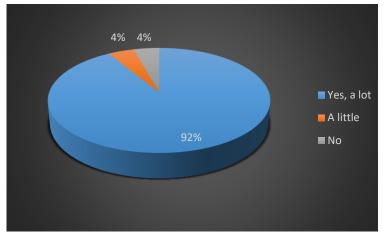
6. Did you like the lessons and activities organized and implemented at our school during the school partners' visit?

Answer	Count	Perc.
Yes, a lot	83	89,2
A little	7	7,5
No	3	3,2



7. Was it interesting using New Technologies, Internet and Social Media in the lessons?

Answer	Count	Perc.
Yes, a lot	85	91,4
A little	4	4,3
No	4	4,3



8. Was your participation in this learning and cultural experience useful?

Answer	Count	Perc.
Yes, a lot	86	92,5
A little	5	5,4
No	2	2,2

