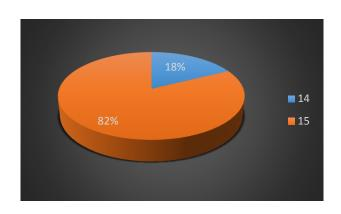
Students' feedback on CLIL (Content and Language Integrated Learning) Natural Sciences Lessons

Personal Information

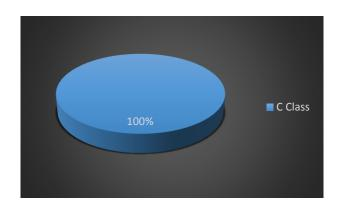
1. Age

Answer	Count	Perc.
14	6	17,6
15	28	82,4



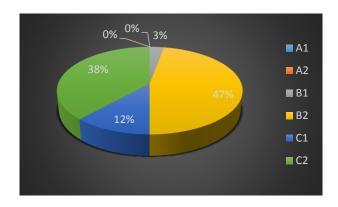
2. Class

Answer	Count	Perc.
C Class	34	100,0



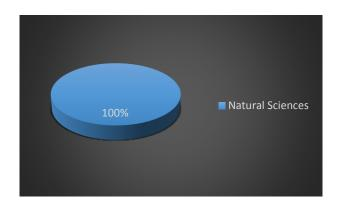
3. English Level

Answer	Count	Perc.
A1	0	0,0
A2	0	0,0
B1	1	2,9
B2	16	47,1
C1	4	11,8
C2	13	38,2



4. School Subject

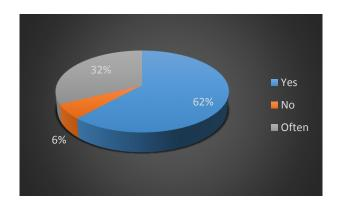
Answer	Count	Perc.
Natural	34	100,0
Sciences	34	100,0



Questions

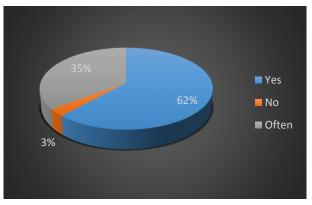
1. I like doing project work.

Answer	Count	Perc.
Yes	21	61,8
No	2	5,9
Often	11	32,4



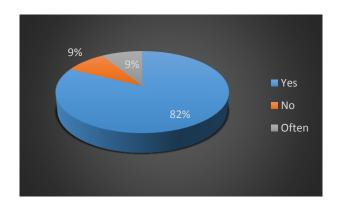
2. I like participating in problem-solving activities.

Answer	Count	Perc.
Yes	21	61,8
No	1	2,9
Often	12	35,3



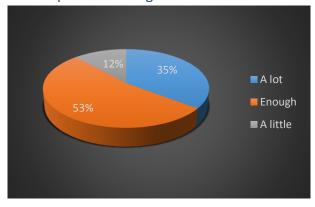
3. I like working in pairs or groups.

Answer	Count	Perc.
Yes	28	82,4
No	3	8,8
Often	3	8,8



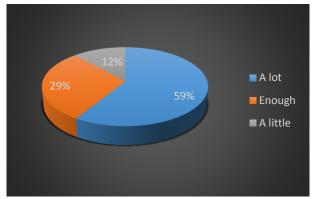
4. I have developed my linguistic and communicative competence in English.

Answer	Count	Perc.
A lot	12	35,3
Enough	18	52,9
A little	4	11,8



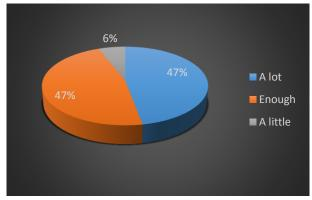
5. I have improved my ability to express myself in English.

Answer	Count	Perc.
A lot	20	58,8
Enough	10	29,4
A little	4	11,8



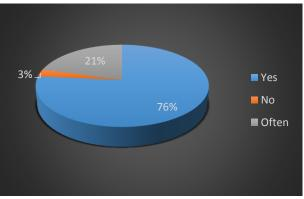
6. I was able to use basic concepts and key vocabulary with confidence and creativity.

Answer	Count	Perc.
A lot	16	47,1
Enough	16	47,1
A little	2	5,9



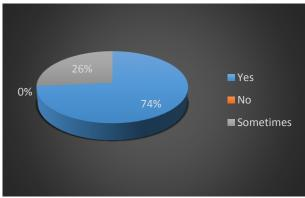
7. I can use appropriate vocabulary for subject specific context.

Answer	Count	Perc.
Yes	26	76,5
No	1	2,9
Often	7	20,6



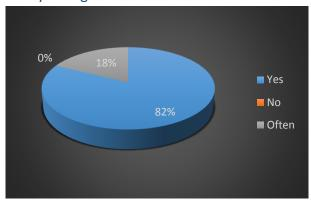
8. I can express my ideas with a natural flow and interact with ease in English.

Answer	Count	Perc.
Yes	25	73,5
No	0	0,0
Sometimes	9	26,5



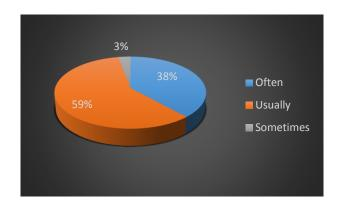
9. I can communicate the content clearly and effectively in English.

Answer	Count	Perc.
Yes	28	82,4
No	0	0,0
Often	6	17,6



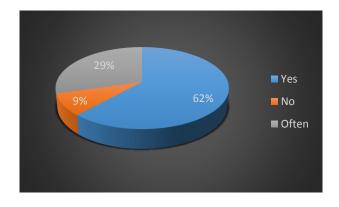
10. I can use examples to support my ideas.

Answer	Count	Perc.
Often	13	38,2
Usually	20	58,8
Sometimes	1	2,9



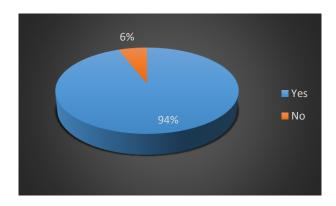
11. I can draw appropriate conclusions.

Answer	Count	Perc.
Yes	21	61,8
No	3	8,8
Often	10	29,4



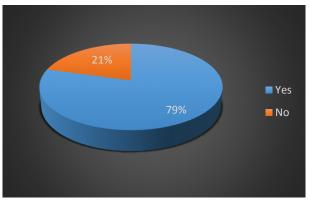
12. I have developed critical thinking.

Answer	Count	Perc.
Yes	32	94,1
No	2	5,9



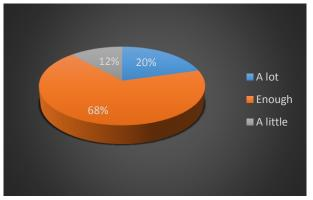
13. I like participating in CLIL projects and activities.

Answer	Count	Perc.
Yes	27	79,4
No	7	20,6



14. Did you like your experience of learning through the CLIL method?

Answer	Count	Perc.
A lot	7	20,6
Enough	23	67,6
A little	4	11,8



15. Do you think these CLIL lessons will be useful for you?

Answer	Count	Perc.
Very useful	9	26,5
Useful	23	67,6
Not useful	2	5,9

