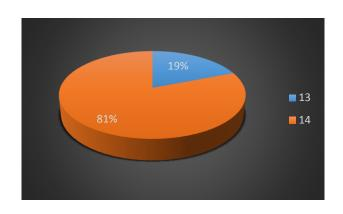
Students' feedback on CLIL (Content and Language Integrated Learning)
Informatics Lessons

Personal Information

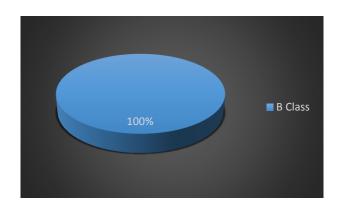
1. Age

Answer	Count	Perc.
13	4	19,0
14	17	81,0



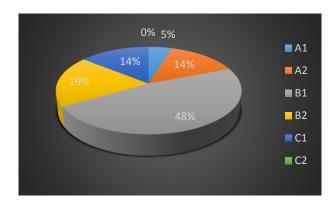
2. Class

Answer	Count	Perc.
B Class	21	100,0



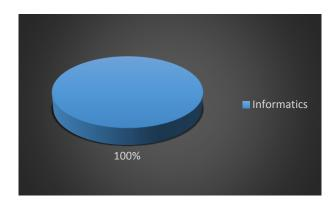
3. English Level

Answer	Count	Perc.
A1	1	4,8
A2	3	14,3
B1	10	47,6
B2	4	19,0
C1	3	14,3
C2	0	0,0



4. School Subject

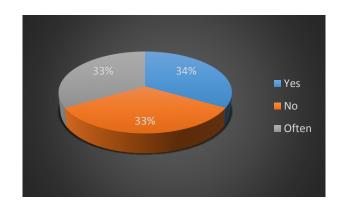
Answer	Count	Perc.
Informatics	21	100,0



Questions

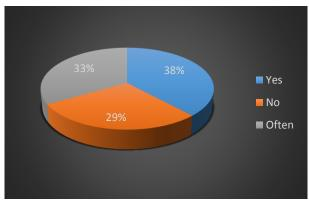
1. I like doing project work.

Answer	Count	Perc.
Yes	7	33,3
No	7	33,3
Often	7	33,3



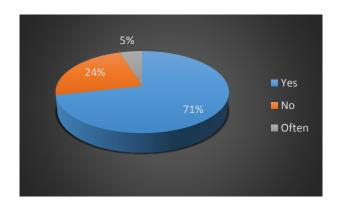
2. I like participating in problem-solving activities.

Answer	Count	Perc.
Yes	8	38,1
No	6	28,6
Often	7	33,3



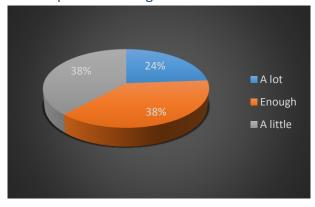
3. I like working in pairs or groups.

Answer	Count	Perc.
Yes	15	71,4
No	5	23,8
Often	1	4,8



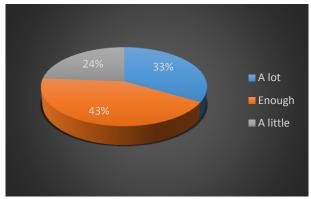
4. I have developed my linguistic and communicative competence in English.

Answer	Count	Perc.
A lot	5	23,8
Enough	8	38,1
A little	8	38,1



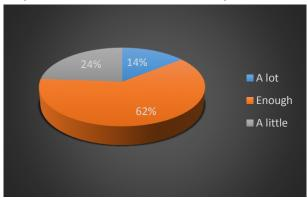
5. I have improved my ability to express myself in English.

Answer	Count	Perc.
A lot	7	33,3
Enough	9	42,9
A little	5	23,8



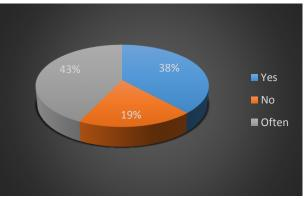
6. I was able to use basic concepts and key vocabulary with confidence and creativity.

Answer	Count	Perc.
A lot	3	14,3
Enough	13	61,9
A little	5	23,8



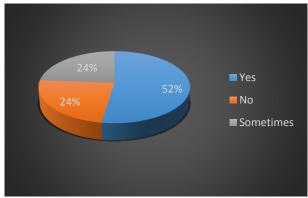
7. I can use appropriate vocabulary for subject specific context.

Answer	Count	Perc.
Yes	8	38,1
No	4	19,0
Often	9	42,9



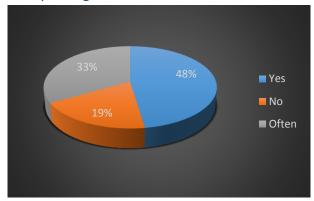
8. I can express my ideas with a natural flow and interact with ease in English.

Answer	Count	Perc.
Yes	11	52,4
No	5	23,8
Sometimes	5	23,8



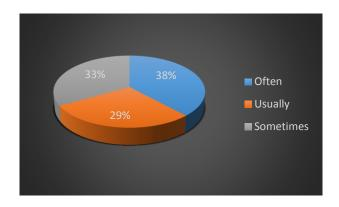
9. I can communicate the content clearly and effectively in English.

Answer	Count	Perc.
Yes	10	47,6
No	4	19,0
Often	7	33,3



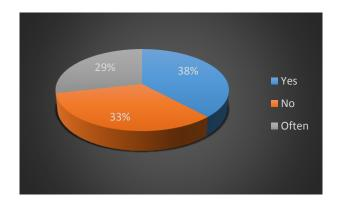
10. I can use examples to support my ideas.

Answer	Count	Perc.
Often	8	38,1
Usually	6	28,6
Sometimes	7	33,3



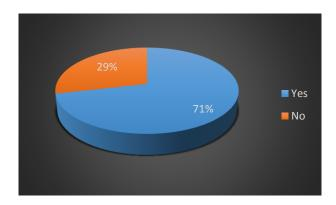
11. I can draw appropriate conclusions.

Answer	Count	Perc.
Yes	8	38,1
No	7	33,3
Often	6	28,6



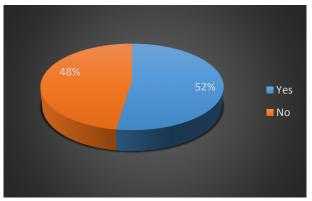
12. I have developed critical thinking.

Answer	Count	Perc.
Yes	15	71,4
No	6	28,6



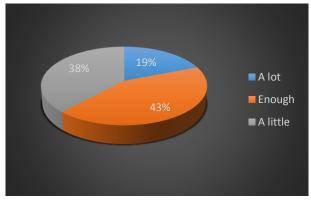
13. I like participating in CLIL projects and activities.

Answer	Count	Perc.
Yes	11	52,4
No	10	47,6



14. Did you like your experience of learning through the CLIL method?

Answer	Count	Perc.
A lot	4	19,0
Enough	9	42,9
A little	8	38,1



15. Do you think these CLIL lessons will be useful for you?

Answer	Count	Perc.
Very useful	7	33,3
Useful	9	42,9
Not useful	5	23,8

